

MORNING MANTRA





BEARS

WHAT'S FALLI



Daily Derivatives & Market Report OCT 30, 2024

MARKET COMMENTARY



Indian equity benchmarks reversed their two-day uptrend and ended with cuts of over half a percent on Wednesday, dragged by selling at consumer durables and Banking counters, amid weak cues from the global markets as caution prevailed ahead of next week's U.S. presidential election and Federal Reserve rate decision. After a lackluster start, markets remained below their neutral lines for the whole day, amid continued foreign fund outflows. According to exchange data, Foreign Institutional Investors (FIIs) were net sellers in the capital markets on Tuesday, as they offloaded shares worth Rs 548.69 crore. Some concern also came as Hardeep Singh Puri, Minister for Petroleum and Natural Gas said that no one can predict fuel prices because of the uncertainty that has prevailed in different parts of the world citing tensions in the Middle East.

A recovery witnessed during the middle of the session and proved to be shortlived, as markets fell sharply to hit day's low points. Sentiments were pessimistic, as credit rating agency, India Ratings and Research (Ind-Ra) has said that a weakness in GDP growth is expected due to higher-than-expected inflation, a weakness in industrial growth, especially manufacturing activities, weak exports and slower growth in net taxes in 1QFY25. The street took a note of the Reserve Bank of India's (RBI) latest report stating that the country's foreign exchange reserves cover of imports (on balance of payments basis) stood at 11.2 months. The latest figure in the country's import cover represents a slight decline of one month from the 11.3-month cover recorded at the end of March 2024.

On the global front, European markets were trading lower, after Germany's unemployment rate remained unchanged in September. The labor force survey results from Destatis showed that the unemployment rate came in at adjusted 3.5 percent, the same as in August. The number of unemployed declined 9,000 on month to 1.55 million. On an unadjusted basis, the unemployment rate rose to 3.3 percent from 3.0 percent last year. Nearly 1.47 million people were unemployed in September. This represented an increase of 153,000 or 11.6 percent from the last year. Asian markets ended lower, even after Singapore's producer prices decreased for the second straight month in September and at an accelerated pace. The manufacturing producer price index fell 9.0 percent year-on-year in September, following a 5.7 percent decline in August.

MARKET SELFIE



MARKET SUMMARY

Domestic Indices	Close	Points	% Change
SENSEX	79942.18	-426.85	-0.53
NIFTY	24340.85	-126.00	-0.51
MIDCAP	46121.42	17.74	0.04
SMLCAP	54108.03	818.44	1.54
BSEFMC	21782.81	204.84	0.95
HEALTHCARE	43115.13	-95.64	-0.22
AUTO	53686.59	-41.90	-0.08
POWER	7815.81	-35.95	-0.46
REALTY	7825.67	-6.70	-0.09
BSE IT	41486.39	-279.68	-0.67
BANKEX	59050.09	-619.04	-1.04
OIL GAS	27461.19	-169.96	-0.62
METAL	31268.13	-106.88	-0.34
INDIA VIX	15.51	0.99	6.82

ADVANCE - DECLINE

Index	Advance	Decline	Unchanged
NSE	2198	649	20
BSE	2892	1040	79

MARKET TURNOVER (₹ in Crs)

Segment	Current	Previous	Net %
BSE CASH	8760	6062	45
NSE CASH	101467	103938	(2)
NSE F&O	58531435	46843704	25

KEY INDICES RATIOS

INDEX	P/E	P/B	Dividend Yield
NIFTY	22.90	3.65	1.25
SENSEX	23.24	4.05	1.15

KEY NUMBERS TRACKER



FII – DII ACTIVITY IN CASH SEGMENT (₹ in Crs)

FII-DII*	Buy	Sell	Net
DII	13594	9076	4518
FII	14909	19522	(4614)

Note: FPI & DII Figures are provisional

FII ACTIVITY IN DERIVATIVES SEGMENT (₹ in Crs)

FII	Buy	Sell	Net
Index Futures	5994.81	7459.97	(1465)
Index Options	4009485.69	4044550.36	(35065)
Stock Futures	93604.14	95358.85	(1755)
Stock Options	52629.68	53462.09	(832)

PUT-CALL RATIO

Index	Current	Previous
NIFTY	0.92	1.03
BANK NIFTY	0.92	1.33

DOLLAR INDEX

Dollar Index	Current	Previous	% Change
--------------	---------	----------	----------

DXY	104.12	104.28	-0.15

10-YEARS G-SEC YIELD

Country	Current	Previous	% Change
INDIA	6.828	6.847	-0.28
USA	4.224	4.275	-1.20

KEY COMMODITIES TRACKER (in \$)

Commodity	Current	Change Points	% Change
Gold	2785.07	10.10	0.36
Silver	34.25	-0.21	-0.63
Crude-Oil	67.58	0.37	0.55
Brent-Crude	71.50	0.38	0.53

CURRENCY FUTURES & INDEX TRENDS TRACKER



CURRENCY FUTURES

Expiry	Close	Change Points	% Change
27 NOV-24 USD-INR	84.15	0.00	0.00
27 NOV-24 EUR-INR	91.15	0.14	0.15
27 NOV-24 GBP-INR	109.11	-0.03	-0.02
27 NOV-24 JPY- INR	55.28	0.18	0.33

INDICES – SUPPORT-RESISTANCE-PIVOT LEVELS

Close	S2	S 1	Pivot	R1	R2
24341	24191	24266	24382	24457	24573
79942	79453	79698	80067	80311	80680
24371	24197	24284	24402	24489	24607
51808	51433	51620	51920	52107	52407
41669	41209	41439	41802	42031	42394
56339	55544	55942	56371	56769	57199
18391	18071	18231	18343	18503	18614
15.51	13.74	14.63	15.16	16.05	16.58
	24341 79942 24371 51808 41669 56339 18391	2434124191799427945324371241975180851433416694120956339555441839118071	243412419124266799427945379698243712419724284518085143351620416694120941439563395554455942183911807118231	24341241912426624382799427945379698800672437124197242842440251808514335162051920416694120941439418025633955544559425637118391180711823118343	2434124191242662438224457799427945379698800678031124371241972428424402244895180851433516205192052107416694120941439418024203156339555445594256371567691839118071182311834318503

INDEX TREND ANALYSIS

Index	Daily	Weekly	Monthly
NIFTY	SELL	NEUTRAL	Buy
SENSEX	SELL	NEUTRAL	Buy
NIFTY FUTURES	SELL	NEUTRAL	Buy
BANK NIFTY	NEUTRAL	Buy	Buy
CNX IT	SELL	NEUTRAL	Buy
CNX MIDCAP	NEUTRAL	NEUTRAL	Buy
CNX SMALLCAP	NEUTRAL	NEUTRAL	Buy
INDIA VIX	Buy	NEUTRAL	SELL


SECURITIES BAN IN F&O TRADES FOR 31-10-2024

IDFCFIRSTB, INDIAMART, PNB, RBLBANK



NIFTY

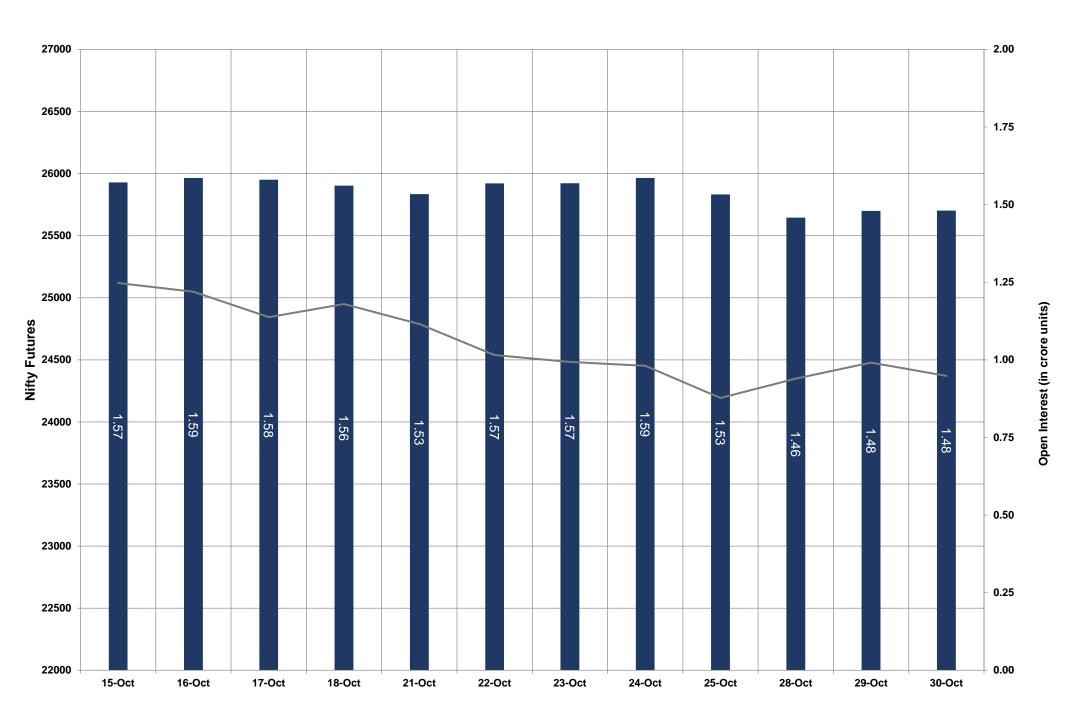


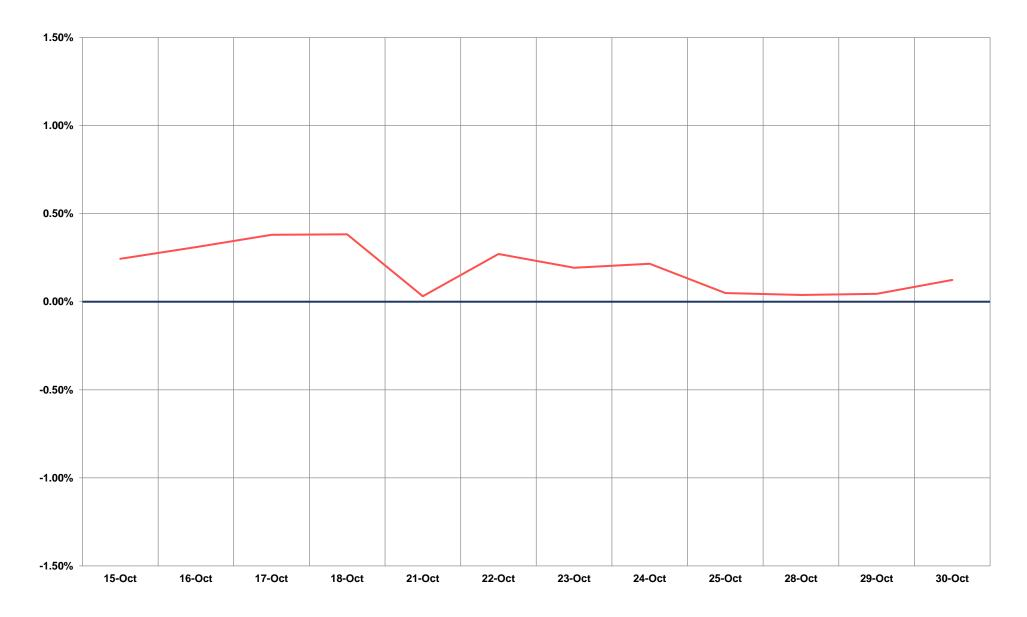


- Nifty Cash = 24340.85 (-0.51%)
- Resistance levels = **24550** and **24700**
- Support levels = 24200 and 24050



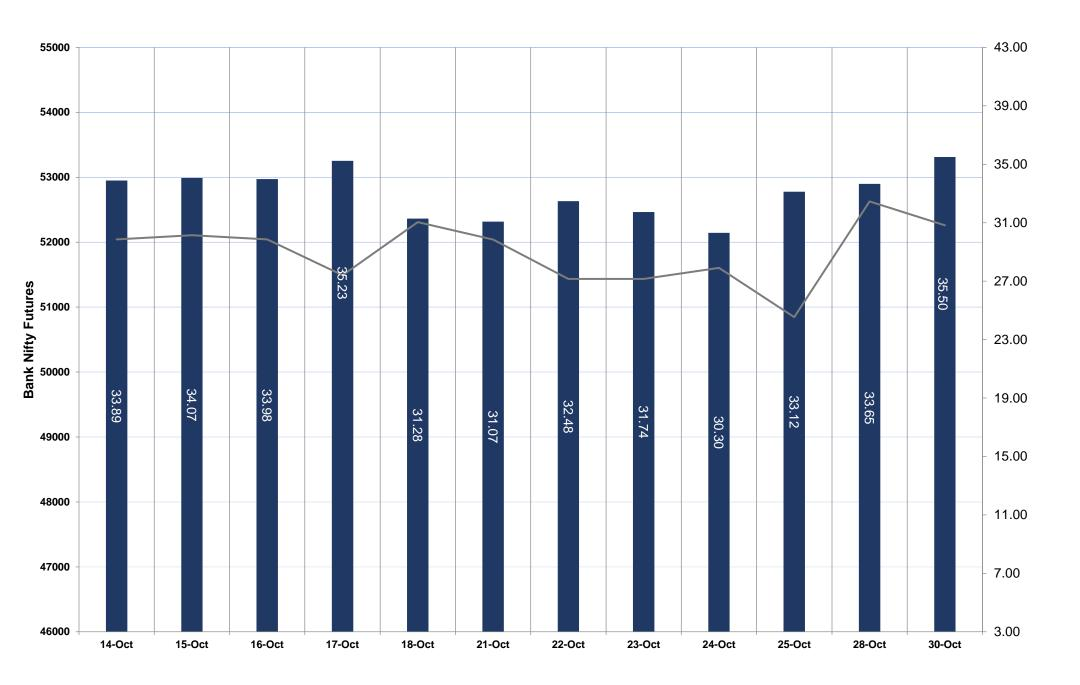
NIFTY FUTURES

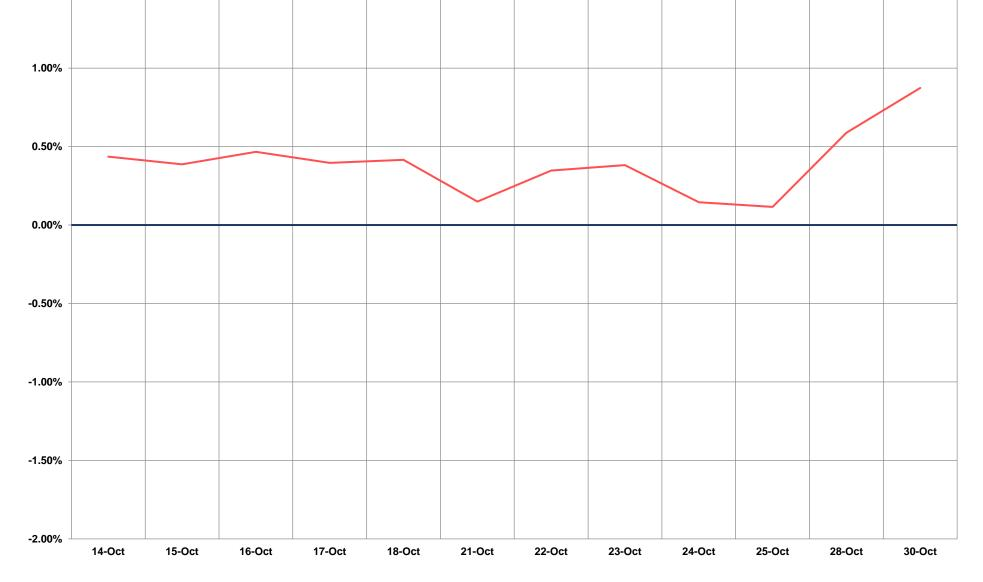






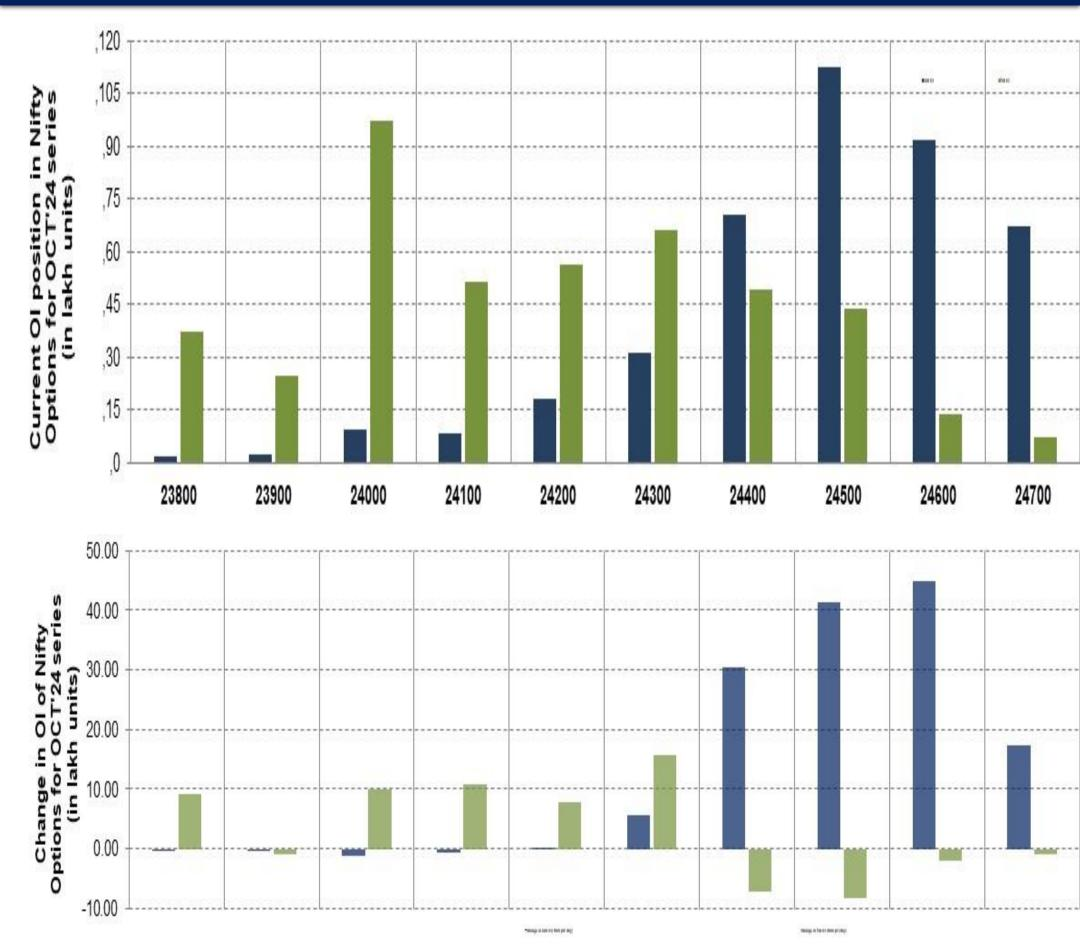
BANK NIFTY FUTURES







NIFTY OPTIONS



- Most Active Nifty Call with an addition of 4.49 million in Open Interests is Strike Price of 24600
- Most Active Nifty Put with an addition of 1.57 millions in Open Interests is Strike Price of 24300
- Maximum Open Interest an outstanding was 11.26 millions for Calls at Strike Price of 24500
- Maximum Open Interest an outstanding was 9.72 millions for puts at Strike Price of 24000

Disclaimer



The Information provided by SMS or in newsletter or in any document has been prepared by Shah Investor's Home Ltd (SIHL). The Information provided by SMS or in newsletter does not constitute an offer or solicitation for the purchase or sale of any financial instrument or as an official confirmation of any transaction. The information contained herein is from publicly available data or other sources believed to be reliable, but we do not represent that it is accurate or complete and it should not be relied on as such. SIHL or any of its affiliates/ group companies shall not be in any way responsible for any loss or damage that may arise to any person from any error in the information contained in this report or SMS. This Information provided by SMS, reports or in newsletter is provided for assistance only and is not intended to be and must not alone be taken as the basis for an investment decision. The user assumes the entire risk of any use made of this information. Each recipient of this Information provided by SMS, report or in newsletter should make such investigation as it deems necessary to arrive at an independent evaluation of an investment in the securities of companies referred to in this information provided by SMS, report or in newsletter (including the merits and risks involved), and should consult his own advisors to determine the merits and risks of such investment. The investment discussed or views expressed may not be suitable for all investors. This information is strictly confidential and is being furnished to you solely for your information.

The information should not be reproduced or redistributed or passed on directly or indirectly in any form to any other person or published, copied, in whole or in part, for any purpose. The information provided by report or SMS is not directed or intended for distribution to, or use by, any person or entity who is a citizen or resident of or located in any locality, state, country or other jurisdiction, where such distribution, publication, availability or use would be contrary to law, regulation or which would subject SIHL and affiliates/ group companies to any registration or licensing requirements within such jurisdiction. The distribution of this Information provided by SMS or in newsletter in certain jurisdictions may be restricted by law, and persons in whose possession this Information provided by SMS or in newsletter comes, should inform themselves about and observe, any such restrictions. The information given or Information provided by SMS, report or in newsletter is as of the date of the issue date of report or the date on which SMS provided and there can be no assurance that future results or events will be consistent with this information. This information is subject to change without any prior notice. SIHL reserves the right to make modifications and alterations to this statement as may be required from time to time. However, SIHL is under no obligation to update or keep the information current.

Nevertheless, SIHL is committed to providing independent and transparent recommendation to its client and would be happy to provide any information in response to specific client queries. Neither SIHL nor any of its affiliates, group companies, directors, employees, agents or representatives shall be liable for any damages whether direct, indirect, special or consequential including lost revenue or lost profits that may arise from or in connection with the use of the information. Past performance is not necessarily a guide to future performance. The disclosures of interest statements incorporated in the Information provided by SMS, report or in newsletter are provided solely to enhance the transparency and should not be treated as endorsement of the views expressed in the report. The analyst for this report certifies that all of the views expressed in this report accurately reflect his or her personal views about the subject company or companies and its or their securities, and no part of his or her compensation was, is or will be, directly or indirectly related to specific recommendations or views expressed in this report.